

### **Secur-Care® - Ligature Resistant LR1449FA Series**

ADA 2010 Compliant - Lav/Toilet Ligature Resistant Comby - Offset Toilet Bowl - Front Access





LR1449FA-LO-2-04-DMB





Please visit www.acorneng.com for most current specifications.

#### ADA 2010 Compliant - Lav/Toilet Ligature Resistant Comby - Offset Toilet Bowl

IMPORTANT: For Compliance with CBC Calif. Title 24 refer to 1452 and LR1452 series.

**Fixture** is arranged to be installed on finished wall and serviced through removable access panels. Panels are secured with vandal resistant fasteners and are located on the face of the cabinet, on the open side of the cabinet and below the lavy section. Fixture cabinet and toilet are fabricated from 14 gage, type 304 stainless steel and polished to a satin finish. The inside of the toilet bowl also includes a satin finish. Cabinet interior is sound deadened with fire-resistant material. Optional Wall Sleeve or Metal Template is recommended for all installations to provide required wall openings. Unit complies with the accessibility requirements of ANSI, UFAS, ADA, and OBC regarding toilet and lavatory fixtures. Compliance is subject to the interpretation and requirements of the local code authority. (**NOTE:** Not compliant for CBC Calif. Title 24 Accessibility requirements.)

Lavatory 'D' Bowl is 15-1/4" x 12-1/2" x 4" deep. Standard P-trap waste outlet is 1-1/2" O.D. plain end.

**Optional Valve** may be an Air-Control pneumatically operated, hemispherical pushbutton valve with 1.4 GPM flow control for the DMS spout option and 0.70 GPM flow control for the DMB bubbler options. Pushbutton requires less than 5 lbs. to activate valve. Valve is metering, non-hold open type. Timing is from 5 to 60 seconds. Valve can be remotely located up to 10 feet from the operating pushbutton. Valve and bubbler conform to the requirements of for NSF61, section 9 and is IAPMO R&T certified to meet the lead free requirements of Section 1417 of the Federal Safe Drinking Water Act and Section 116875 of the California Health & Safety Code.

**Toilet** is blowout jet type with elongated bowl manufactured to ASME A112.19.3 and CSA B45.4 requirements and will flush with a minimum of 25 PSI flow pressure when used in conjunction with a minimum of 1.6 GPF. Trap has a minimum 3-1/2" seal and will pass a 2-1/8" ball. Toilet waste is gasket waste. Unit is provided with Suicide Resistant Skirt.

**Grab Bar** is heavy gage type 304 stainless steel construction, 1-1/2" diameter, extends the width of the fixture and measures 47-3/8" long from center to center. Grab bar is positioned behind toilet and is integral to the cabinet. Also includes ADA Compliant closure plate to reduce ligature points. Important: Optional Grab Bar Closure Plate may affect ADA Conformance.

#### **GUIDE SPECIFICATION**

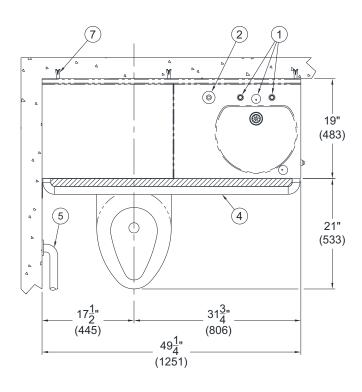
Provide and install Secur-Care® - Ligature Resistant ADA 2010ADA 2010 Lav/Toilet-Comby-Offset Toilet Bowl (specify model number and options). Fixture shall be fabricated from type 304 stainless steel. Construction shall be seamless welded and exposed surfaces shall have a satin finish. Provide a stainless steel grab bar to be located behind toilet. Fixture shall have an Air-Control pneumatically operated, metering, non-hold open pushbutton valve. Valve shall require less than 5 lbs. to activate. Valve and bubbler conform to the requirements of NSF61, section 9 and is IAPMO R&T certified to meet the lead free requirements of Section 1417 of the Federal Safe Drinking Water Act and Section 116875 of the California Health and Safety Code. Toilet shall be concealed blowout jet type with an elongated bowl, a self-draining flushing rim, and an integral contoured seat. Fixture shall be cUPC certified and toilet shall meet ASME A112.19.3 and CSA B45.4 requirements and will flush with a minimum of 25 PSI flow pressure when used in conjunction with a minimum of 1.6 GPF. Toilet trap shall have a minimum 3-1/2" seal that shall pass a 2-1/8" diameter ball and be fully enclosed. Cabinet interior is to be sound deadened with fire-resistant material. Fixture shall withstand loadings of 5,000 pounds without permanent damage. Fixture shall be furnished with necessary fasteners for proper installation.

| Page 1 | LR1449FA | Rev: 10/11/24 |
|--------|----------|---------------|
|        |          |               |

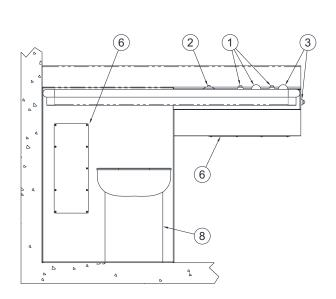
## **Secur-Care® - Ligature Resistant LR1449FA:**

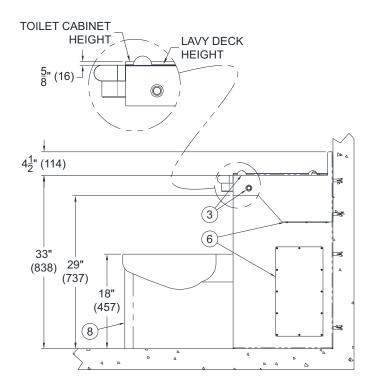
ADA 2010 Compliant Lav/Toilet Ligature Resistant Comby - Offset Toilet Bowl - Front Access





- DECK MOUNTED SPOUT &
   PUSHBUTTONS FOR -04-M
   VALVE OPTION
- 2 HYDRAULIC FLUSH PUSHBUTTON
- 3. OPTIONAL -DMB DRINKING BUBBLER & PUSHBUTTON
- 4. GRAB BAR WITH L-SHAPED CLOSURE
- 5. 42" LONG GRAB BAR BY OTHERS
- 6. ACCESS PANELS/FLUSH MOUNT
- WALL ANCHORS BY OTHERS
- 8. LIGATURE RESISTANT SKIRT STANDARD





# **Secur-Care® - Ligature Resistant LR1449FA:**





|   | NESS AND TYPE (Must Specify) Type: Concrete Block Steel   | FLUSH VALVE GPF's (Must Specify) ☐ -1.28 GPF |  |
|---|---|--|--|
| MODEL AND                               | OPTIONS SELECTION:  | ☐ -1.6 GPF                                   |  |
| TOILET ORIE                             | 49" Lav-Toilet Comby  INTATION (Must Specify)   | ☐ -EVSFV<br>☐ -EVSPFV<br>☐ -FVBO             | Master-Trol Electronic Flush Valve w/ Piezo Button Flush Valve by Others   |
| ☐ -LO<br>☐ -RO                          | Left Offset Right Offset  | ☐ -FVH<br>☐ -MTPFV<br>☐ -MTPPFV              |  |
| -2<br>-3                                | UNTING AND WASTE (Must Specify) On-Floor, Wall Outlet On-Floor, Floor Outlet  | _<br>☐ -MVCFV                                | Button<br>Time-Trol Electronic Flush Valve                                 |
|   | CTION (Must Specify)  | CABINET C                                    |  |
| Air-Trol (Pne                           | -Trol (Pneumatic)   |  | FMT Fixture Mounted Trim LGB Less Grab Bar                                 |
| ☐ -03-M                                 | Single Temp, Metering   | ☐ -LGB<br>☐ -PH                              | Paper Holder, not ADA Compliant  |
| ☐ -04-M<br>☐ -04-MH                     | Hot & Cold, Metering Hot & Cold, Metering Hot Side Only   | _  | (Opposite Toilet/Offset Orientation)                                       |
|   | •   | ☐ -TG  | 12 Gage Cabinet  |
| Master-Trol (                           |   | -THLR  | Towel Hook, ☐ Single ☐ Double (Installed on lavy side of unit              |
| ☐ -EVS1<br>☐ -EVS2                      | Single Temp<br>Hot & Cold   |  | ,  |
| -EVSP1                                  | Single Temp, Piezo Button   |  | WASTE OPTIONS Combined Waste*  |
| -EVSP2                                  | Hot & Cold, Piezo Buttons   | ☐ -CW  | Combined Waste* *NOTE: Reduces Ligature Resistance due to                  |
| Master-Trol F                           | PLUS (Electronic)   |  | Lavy Waste Drain Hole located within Toilet Bowl.                          |
| 🔲 -MTP1                                 |   |  | TIONS  |
| -MTP2                                   | Hot & Cold  | ☐ -FT  | Flood-Trol (Manual Reset)**  |
| -MTPP1                                  | Single Temp, Piezo Button   | 🔲 -FTA                                       | Flood-Trol Auto-reset**  |
| -MTPP2                                  | Hot & Cold, Piezo Buttons /E OPTION   | -FTE   | Flood-Trol Electronic**  |
| -PFB                                    | Power Failure Bypass (Provides emergency drinking water in the event of power failure)  |  | **NOTE: Reduces Ligature Resistance due to<br>Toilet Bowl Sensor Fitting.  |
| Time-Trol (El                           | . ,   | 🔲 -HPS                                       | High Polished Seat   |
| -MVC1                                   | Single Temp   | 🔲 -PE  | Plain End Waste Outlet, Extended 3"  |
| -MVC1-BAT                               | Single Temp Battery Powered   |  | Beyond Back of Fixture   |
| ☐ -MVC2                                 | (Batteries Not Included)<br>Hot & Cold  | ☐ -TSC<br>☐ -TWE                             | Toilet Shipping Cover Toilet Waste Extension, (3" Standard w/ PE)          |
| _                                       | Hot & Cold Battery Powered  | <u> </u>                                     | Specify Length Beyond Fixture:   |
| 02 2,                                   | (Batteries Not Included)  | 🔲 -WO3B                                      | 2-3/8" OD P-Trap w/ 3" OD  |
| Programmab                              | le (Electronic) w/9VDC Plug-In Transformer  |  | Plain End Waste Outlet Connection,   |
| 🔲 -PPZ1                                 | Single Temp Programmable Piezo Button   | Extended 3" Beyond Back of Fixture           |  |
| -PPZ2                                   | Hot & Cold Programmable Piezo Button  | PRODUCT (                                    | DPTIONS  Enviro-Glaze, Specify Color:                                      |
| Valve By Oth                            | ers   | -LGL   | Toilet Exterior Only   |
| N/A                                     |   | 🔲 -DMB                                       | Deck Mounted Hemispherical Drinking Bubbler                                |
| VALVE OPTIC                             | ONS   |  | (Cold water only) Not applicable with -03-M                                |
| 🔲 -BRS                                  | Brass Body Valve  |  | tempered supply  |
| -CI                                     | Cycle Interrupt for Time-Trol Valves  | ☐ -LPFV<br>☐ -MT                             | Less Punching for Flush Valve Metal Template (Only 1 required per project) |
| <ul><li>☐ -MA2</li><li>☐ -MA3</li></ul> | Manifolded, 2-Stack<br>Manifolded, 3-Stack  | ☐ -M1  | Wall Sleeve  |
| ☐ -MA4                                  | Manifolded, 4-Stack   | -VAC   | AcornVac Systems   |
|   | Transformer, 120VAC to 24VAC  | _  | ,  |
|   | (-MVC option only)  |  |  |
|   |   |  |  |
|   |   | Please visit                                 | www.acorneng.com for most current specifications.                          |
|   |   |  |  |
|   | mportant: Installation instructions and current rough-in are furnispiect to manufacturer's tolerance of plus or minus 1/4" and change without notice. Acc |  |  |
| Difficultions are sur                   | Selection Summary   | an assumes no responsibili                   | Approved for Manufacturing   |
| Model No. &                             | ,   | Company                                      |  |

Page 3 LR1449FA Rev: 10/11/24

Signature\_