

<section-header><section-header>

Please visit **www.acorneng.com** for most current specifications.

Drinking Fountain - ADA 2010 Compliant - Front Access

Fixture is designed to be installed on a finished wall through removable bottom and secured with vandal resistant screws. Features a deck mounted bubbler and includes mounting hardware. Wall anchors are by others. For locating or providing required wall openings and mounting points the optional Wall Sleeve or Metal Template is recommended. Drinking Fountain complies with ANSI, UFAS and ADA 2010 requirements for accessibility. Compliance is subject to the interpretation and requirements of the local code authority.

Cabinet is fabricated of 14 gage, type 304 stainless steel and is seamless welded construction with exposed surfaces polished to a satin finish. Cabinet interior is sound deadened with a fire resistant material.

Bowl is multi-sided. Standard P-trap waste outlet connection is 1-1/2" O.D. plain end and extends 3" minimum beyond the back of fixture.

Valve is an optionally available Air-Control, pneumatically operated, pushbutton valve using atmospheric air and includes 0.7 GPM flow control. Valve is intended to be housed within cabinet or may be remotely located up to 10 feet away from the operating pushbutton. Valve is direct acting, non-metering type, with bubbler that both conform with lead free requirements of NSF61, Section 9 and CHSC 116875. Pushbutton is vandal resistant and requires less than 5 lbs to operate.

Regularly furnished items include a fast drain, 1-1/2" O.D. Plain end waste, and mounting hardware. Wall anchors are by others.

GUIDE SPECIFICATION Provide and install an Acorn Penal-Ware, ADA 2010 Compliant Drinking Fountain (specify model number and options). Unit shall conform with ANSI, UFAS and ADA 2010 requirements for accessibility. Fixture shall be fabricated from 14 gage, type 304 stainless steel. Construction shall be seamless welded and exposed surfaces shall have a satin finish. Provide ADA compliant Air-Control pneumatically operated, direct acting, non-metering valve, pushbutton and bubbler. Valve and bubbler to conform with lead free requirements for NSF61, Section 9 and CHSC 116875. Cabinet bottom shall be removable and secured with vandal resistant fasteners. Cabinet interior shall be sound deadened with fire resistant material. Fixture shall be provided with necessary fasteners for proper installation.



Revised: 08/06/18

Penal-Ware® 1672FA : Drinking Fountain - ADA Compliant - Front Access

WALL THICKNESS AND TYPE (Must Specify)

Type: Concrete Block Steel Thickness

MODEL NUMBER AND OPTIONS SELECTION

BASE MODEL NUMBER

FIXTURE MOUNTING AND WASTE (Must Specif				
	- Front Access			
🗹 1672FA	Drinking Fountain - ADA Compliant			

fy) M-1 Off-Floor, Wall Outlet

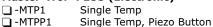
BUBBLER SELECTION (Must Specify)

VALVE CELECTION (Much Creatify)			
🗋 -BPH	Bubbler, Hemispherical		
🛄 -ВР	Bubbler, Penal		
🗖 -BC	Bubbler, Code		

VALVE SELECTION (Must Specify)

Air-Control (Pneumatic)			
- 03	Single Temp, Non-Metering		
Master-Trol [®] (Electronic)			
-EVS1	Single Temp		
-EVSP1	Single Temp, Piezo Button		

Master-Trol[®] PLUS (Electronic)



-MTP VALVE OPTION

🗋 -PFB Power Failure Bypass (Provides drinking water in the event of

power failure) Time-Trol[®] (Electronic)

- -MVC1 Single Temp -MVC1-BAT Single Temp Battery Powered (Batteries Not Included)
- Programmable (Electronic) w/9VDC Plug-In Transformer Single Temp Programmable Piezo Button -PPZ1

2. Wall Mounting Hardware (By Others)

Valve By Others

NOTES:

Punched for Valve by Others **-**9

1. (-BC) Drinking Bubbler

4. Removable Access Panel

3. Lavy Waste Outlet

6. Valve Pushbutton

VALVE OPTIONS

- Brass Body Valve 🗋 -BRS
- 🗋 -CI Cycle Interrupt for Time-Trol® Valves
- 🗋 -РВН Hemispherical Pushbutton
- Transformer, 120VAC to 24VAC (-MVC option only) 🗋 -TF

CABINET OPTIONS

- -FMT Fixture Mounted Trim
- 🗋 -TG 12 Gage Cabinet

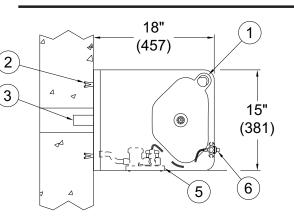
LAVATORY WASTE OPTIONS

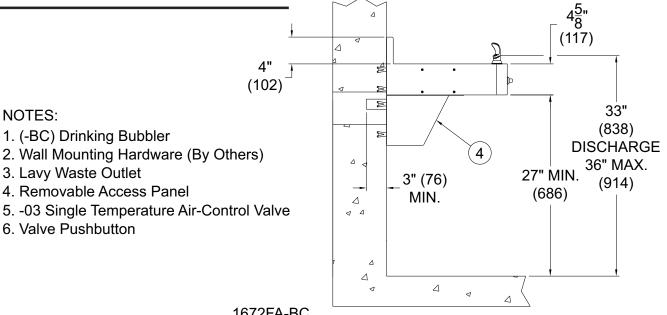
Lavy Waste Extension (3" Standard) -LWE Specify Length Beyond Fixture:

PRODUCT OPTIONS

- 🗋 -EG Enviro-Glaze, Specify Color:
- Metal Template (Only 1 Required Per Project) 🗋 -MT
- 🗆 -SW Wall Sleeve
- -VAC AcornVac System

Please visit <u>www.acorneng.com</u> for most current specifications.





1672FA-BC

4"

(102)

\Lambda WA	RNING: Cancer and Reproductive Harm - www.P65Warnings.ca.gov			
Important: Installation instructions and current rough-in are furnished with each fixture. Do not rough in without certified dimensions. Dimensions are subject to manufacturer's tolerance of plus or minus 1/4" and change without notice. Acom assumes no responsibility for use of void or superseded data. © Copyright 2009 Acom Engineering Company				
Selection Summary	Approved for Manufacturing			
Model No. & Option	CompanyTitle			
Quantity	Signature Date			
Page 2 P.162	22FA <i>Revised: 08/06/18</i>			

Acorn Engineering Company • 15125 Proctor Avenue • P.O. Box 3527 • City of Industry, CA 91744-0527 U.S.A. Tel: (800) 488-8999 • (626) 336-4561 • Fax: (626) 961-2200 • www.acorneng.com • E-mail: info@acorneng.com